

ESG Portfolio Summary

August 2 2023

Portfolio Name:

Select Accumulation Balanced EUR



ESG Profile

MSCI ESG Ratings

Portfolio ESG Rating Summary

Average

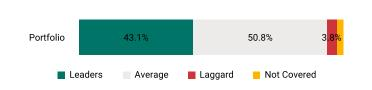
A

Portfolio
Select Accumulation Balanced EUR

How the MSCI ESG Rating is calculated

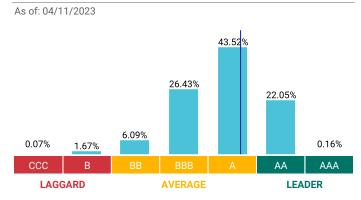
	Portfolio
Weighted Avg ESG Score	6.70
ESG Quality Score	6.70
ESG Rating	А

ESG Ratings Distribution




Portfolio: Select Accumulation Balanced EUR

Distribution of MSCI ESG Fund Ratings Universe



ESG Ratings Momentum



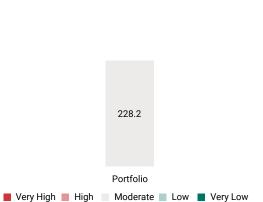
Carbon Risk

ESG Quality
ESG Ratings

Distribution
ESG Ratings
Momentum

(t CO2e/\$M SALES)

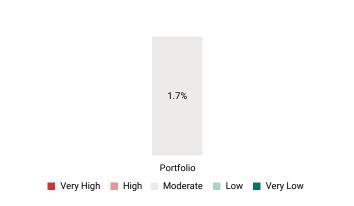
Moderate Carbon Risk



Reputational Risk

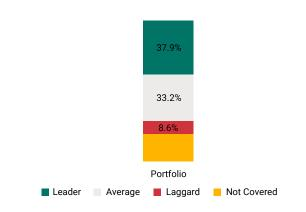
(Very Severe Controversy Exposure)

Moderate Reputational Risk



Governance Risk

(Global Percentile)



August 2 2023 2 of 5



Largest ESG Rated Positions

Portfolio: Select Accumulation Balanced EUR

	Portfolio Weight	Active Weight	ESG Quality Score	ESG Rating ESG Highlights	ESG Rating Momentum	Carbon Risk (T CO2E/\$M Sales)	Reputational Risk	Governance Risk
ISHARES CORE S&P 500 UCITS ETF USD (ACC)	13.27%	13.27%	6.7	A N/A	N/A	Moderate	Low	N/A
ISHARES CORE FTSE 100 UCITS ETF GBP DIST	12.24%	12.24%	7.9	AA N/A	N/A	Moderate	Moderate	N/A
ISHARES CORE MSCI EM IMI UCITS ETF USD ACC	12.24%	12.24%	5.4	BBB N/A	N/A	High	Moderate	N/A
ISHARES ? CORP BOND 1-5 YR UCITS ETF EUR (DIST)	11.22%	11.22%	7.4	AA N/A	N/A	Moderate	Moderate	N/A
ISHARES ? ULTRASHORT BOND UCITS ETF EUR (DIST)	10.20%	10.20%	7.2	AA N/A	N/A	Moderate	Moderate	N/A
ISHARES \$ TREASURY BD 7-10Y UCITS ETF EUR DIST	9.18%	9.18%	5.7	A N/A	N/A	N/A	Very Low	N/A
ISHARES GLOBAL INFRASTRUCTURE UCITS ETF USD (DIST)	6.12%	6.12%	7.1	A N/A	N/A	Very High	Low	N/A
ISHARES MSCI EUROPE EX-UK UCITS ETF EUR (DIST)	6.12%	6.12%	7.9	AA N/A	N/A	Moderate	Low	N/A
ISHARES ? GOVT BOND 3-5YR UCITS ETF EUR (DIST)	5.10%	5.10%	6.3	A N/A	N/A	Very Low	Very Low	N/A
ISHARES JP MORGAN \$ EM BOND UCITS ETF USD DIS	5.10%	5.10%	4.0	BB N/A	N/A	Very High	Moderate	N/A

Market Value Coverage

	ESG Quality	Carbon Risk	Reputational Risk	Governance Risk
Select Accumulation Balanced EUR	98%	80%	100%	80%

August 2 2023 3 of 5



DEFINITIONS

ESG Quality Score measures the ability of underlying holdings to manage key medium to long-term risks and opportunities arising from environmental, social, and governance factors. It is based on MSCI ESG Ratings and is measured on a scale of 0 to 10 (worst to best). The distribution of scores is based on the universe of funds included in MSCI ESG Fund Ratings.

ESG Ratings Distribution represents the percentage of a portfolio's market value coming from holdings classified as ESG Ratings Leaders (AAA and AA), Average (A, BBB, and BB), and Laggards (B and CCC).

ESG Ratings Momentum represents the percentage of a portfolio's market value coming from holdings that have had an ESG Ratings upgrade, and those with a downgrade, since their previous ESG Rating assessment.

Carbon Risk measures exposure to carbon intensive companies. It is based on MSCI CarbonMetrics, and is calculated as the portfolio weighted average of issuer carbon intensity. At the issuer level, Carbon Intensity is the ratio of annual scope 1 and 2 carbon emissions to annual revenue. Carbon Risk is categorized as Very Low (0 to <15), Low (15 to <70), Moderate (70 to <250), High (250 to <525), and Very High (>=525).

Reputational Risk represents the percentage of a portfolio's market value coming from holdings involved in very severe controversial events. It is based on MSCI ESG Controversies. Portfolio level Reputational Risk is categorized as Very Low (0%), Low (>0% to <1%), Moderate (1% to <5%), High (5% to <10%), and Very High (>=10%).

Governance Risk represents the percentage of a portfolio's market value coming from holdings classified as Governance Leaders (global percentile of 76-100%), Average (26-75%), and Laggards (0-25%).

DISCLAIMER

The information contained herein (the "Information") may not be reproduced or redisseminated in whole or in part without prior written permission from MSCI ESG Research. The Information may not be used to verify or correct other data, to create any derivative works, to create indexes, risk models, or analytics, or in connection with issuing, offering, sponsoring, managing or marketing any securities, portfolios, financial products or other investment vehicles. Historical data and analysis should not be taken as an indication or guarantee of any future performance, analysis, forecast or prediction. MSCI ESG Research is provided by MSCI Inc.'s subsidiary, MSCI ESG Research LLC, a Registered Investment Adviser under the Investment Adviser under the Investment Advisers and Exchange Commission or any other regulatory body. None of the Information or MSCI index or other product or service constitutes and Exchange Commission or any other regulatory body. None of the Information or MSCI index or other product or service constitutes an offer to buy or sell, or a promotion or recommendation of, any security, financial instrument or product or trading strategy. Further, none of the Information is intended to constitute investment advice or a recommendation to make (or refrain from making) any kind of investment decision and may not be relied on as such. The Information is provided "as is" and the user of the Information assumes the entire risk of any use it may make or permit to be made of the Information. NONE OF MSCI INC. OR ANY OF ITS SUBSIDIARIES OR ITS OR THEIR DIRECT OR INDIRECT SUPPLIERS OR ANY THIRD PARTY INVOLVED IN THE MAKING OR COMPILING OF THE INFORMATION PROVIDER") MAKES ANY WARRANTIES OR REPRESENTATIONS AND, TO THE MAXIMUM EXTENT PERMITTED BY LAW, EACH INFORMATION PROVIDER HERESSLY DISCLAIMS ALL IMPLIED WARRANTIES, INCLUDING WARRANTIES, INCLUDING ANY OF THE INFORMATION FOR ANY DIRECT, INDIRECT, SPECIAL, PUNITIVE, CONSEQUENTIAL (INCLUDING LOST PROFITS) OR ANY OTHER DAMAGES EVEN IF NOTIFIED OF THE POSSIBILITY

About MSCI ESG Research Products and Services

MSCI ESG Research products and services are provided by MSCI ESG Research LLC, and are designed to provide in-depth research, ratings and analysis of environmental, social and governance-related business practices to companies worldwide. ESG ratings, data and analysis from MSCI ESG Research LLC. are also used in the construction of the MSCI ESG Indexes. MSCI ESG Research LLC is a Registered Investment Adviser under the Investment Advisers Act of 1940 and a subsidiary of MSCI Inc.

About MSCI ESG Research Products and Services

MSCI is a leading provider of critical decision support tools and services for the global investment community. With over 45 years of expertise in research, data and technology, we power better investment decisions by enabling clients to understand and analyze key drivers of risk and return and confidently build more effective portfolios. We create industry-leading research-enhanced solutions that clients use to gain insight into and improve transparency across the investment process.

To learn more, please visit www.msci.com.



esgclientservice@msci.com

Americas

+ 1 212 804 5299

Europe, Middle East & Africa

+ 44 20 7618 2510

Asia Pacific

+612 9033 9339

About MSCI ESG research products and services

MSCI ESG Research products and services are provided by MSCI ESG Research LLC, and are designed to provide in-depth research, ratings and analysis of environmental, social and governance-related business practices to companies worldwide. ESG ratings, data and analysis from MSCI ESG Research LLC. are also used in the construction of the MSCI ESG Indexes. MSCI ESG Research LLC is a Registered Investment Adviser under the Investment Advisers Act of 1940 and a subsidiary of MSCI Inc.

About MSCI

MSCI is a leading provider of critical decision support tools and services for the global investment community. With over 45 years of expertise in research, data and technology, we power better investment decisions by enabling clients to understand and analyze key drivers of risk and return and confidently build more effective portfolios. We create industry-leading researchenhanced solutions that clients use to gain insight into and improve transparency across the investment process.

To learn more, please visit www.msci.com.